

# Drug and Alcohol JSNA Summary

24 April 2023



#### **Aims of JSNA**

- Inform commissioning of community-based alcohol and drug misuse treatment services in Shropshire
- Guide the development of relevant partnerships by the Shropshire Council Drug and Alcohol Team, and provide an evidence base to support the development of services which best meet the needs of the Shropshire population
- Review national and local policy and statutory guidance
- Provide an overview of the population living in Shropshire most at risk, including trends and needs
- Provide an overview of the wider determinants affecting outcomes for people, particularly those most at risk
- Provide an overview of current service provision and assessment of outcomes including strengths, gaps and identifying emerging needs
- Make recommendations for future commissioning in the context of the changing landscape of health and social care delivery in Shropshire

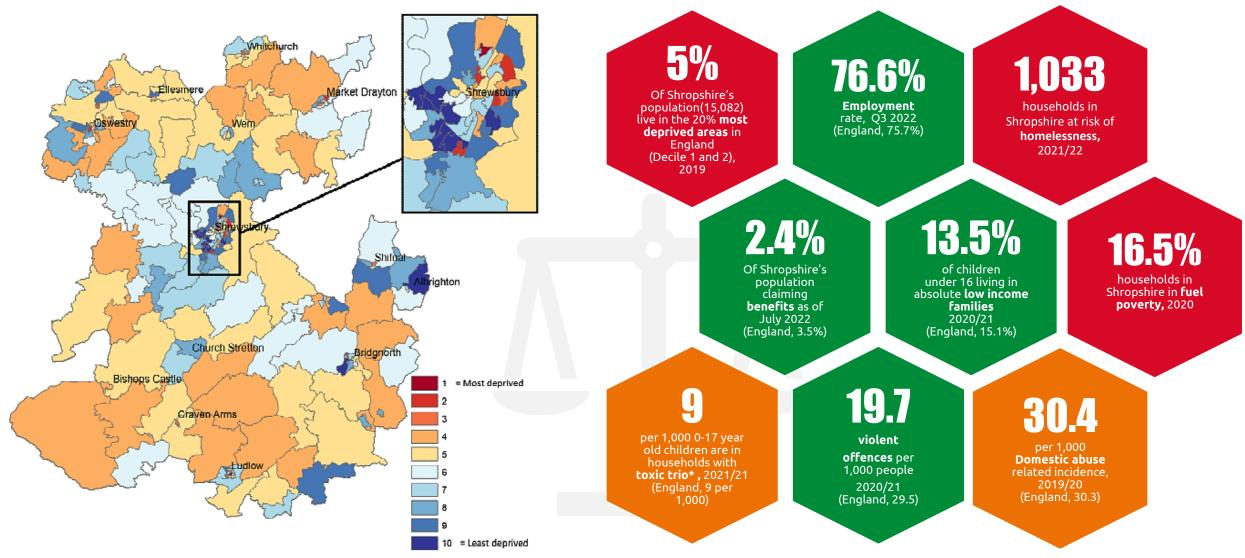


This report focuses on Local Treatment System data for the financial year of 2020/21. As this period coincided with the COVID-19 pandemic and national lockdowns (March 2020 onwards), the data may not be a true representation of the service's performance due to the substantial impact on service delivery, for example, an increase in waiting times.

To mitigate for this, we have included the latest data in the Latest Activity (Q2 2022/23) section which provides a more up to date snapshot of the current local drug and alcohol treatment system activity. This section highlights substantial improvements compared to 2020/21.

#### Risk factors and wider determinants





**Overall, deprivation is low in Shropshire,** ranking 174<sup>th</sup> out of 317 LTLAs nationally for its average IMD score.

#### Shropshire's level of need



revalence

## Burden

### Drugs

1,353

OCU users

aged 15-64 in 2016-17, rate of 7.1 per 1,000, lower than nationally **58%** 

unmet 17, 1 need

123

Drug specific hospital admissions, 38 per 100,000, England 50 per 100,000 2020/21 **32** 

Drug misuse deaths, 4 per 100,000, England 5 per 100,000 2018-20 Alcohol

2,932

Alcohol

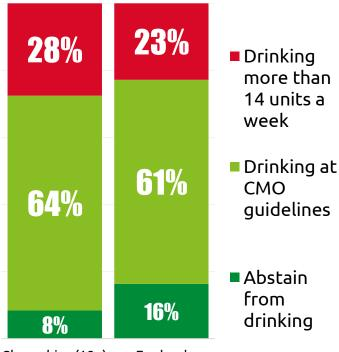
Dependent adults(18+) in 2017-18 (28% accessed treatment, higher than nationally) 80% unmet

need

1,385

Alcohol specific hospital admissions, 405 per 100,000, England 587 per 100,000 2020/21 111

Alcohol consumption deaths, 11 per 100,000, England 11 per 100,000 2020/21



Shropshire (18+)

England

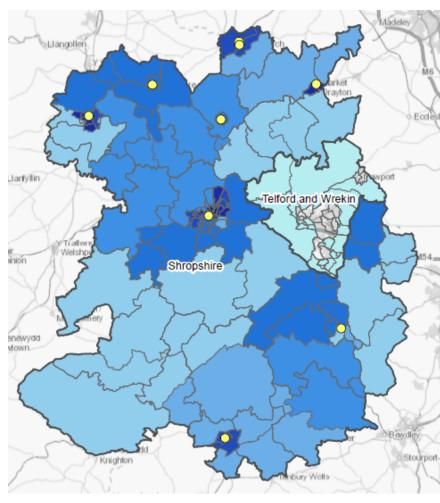
**758** 

A&E attendances

diagnosis had an alcohol or drug element 2020/21

#### Drug and Alcohol clients Adults, 2020/21





Where do clients live? 539 new 23 - 29 presentations, Ward (2022) 30 - 35 55% drug & MSOA level (2011) 36 - 46 45% alcohol, Number of drug and alcohol clients in treatment 47 - 84 rise in new drug 7 - 22 presentations

864 drug users in treatment

468 Alcohol users in treatment



58% of new presentations had a mental health treatment need




**36%** of new presentations were **unemployed** 



11.7% waited >3 weeks for drug or alcohol treatment, reduced to 8.5% in Q2 2022/23









**19%** of new presentations dropped out early (drug 18% and alcohol 20%)



**14.3%** successfully completed treatment and did not re**present** within 6 months (England, 20%). Rise to 18.8% in Q2 2022/23.



23.5% alcohol users successfully completed and did not re-present within 6 months (England, 35.3%), rise to 29.4% in Q2 22/23.



21.2% non-opiate users successfully completed and did not re-present within months 6 (England, 33.0%). Rise to 24.8% in Q2 22/23.



opiate users successfully completed and did not re-present within 6 months (England, 4.7%). Rise to 4.4% in Q2 2022/23.



7 deaths in alcohol treatment (1.1%, England 1.2%) in 2021/22 and **16 deaths** in drug treatment (1.7%, England 1.3%) in 2021/22

#### 84 Young people in treatment, 2020/21

89% aged under 18

64% males 36% females

**30** New presentations

**45%** referred in by education services

**92%** living with parents (82% nationally)

**5%** living in care (7% nationally)

Cannabis most cited substance (86% vs 84% nationally)

Alcohol second most reported substance problem (46% vs nationally 42%)

44% identified as having a mental health need (33 people)

**52%** already engaged with the MH services (nationally 67%)

17% reporting self harm as most common vulnerability, higher in females

**8%** affected by sexual exploitation\* (nationally 3%)



**62%** in treatment for 27 weeks or more (33% nationally)





#### Doing well

Higher rates of **abstaining from drugs or alcohol** when leaving treatment than seen nationally

Reduction in those at risk of homelessness

**Drug-specific hospital admissions** below national average and falling

**Alcohol-specific hospital admissions** below national average and falling

**Drug related death rate** similar to seen nationally and **is** falling

Alcohol consumption death rate similar to seen nationally

13% rise in **new presentations to drug treatment** 

**Treatment completion rate for opiate users** similar to the national figure of 5% and steady

Areas of need	Recent progress/mitigation
Residents <b>abstaining from drinking alcohol</b> lower than the regional and national rate (all Shropshire residents)	Higher rate of abstaining from drugs or alcohol when leaving treatment than seen nationally
Small rise in <b>alcohol dependent adults</b> in Shropshire (up 4%)	However, recent data shows a steady increase in adults entering treatment for alcohol misuse during Quarter 2 of 2022/23
Naloxone prescribing lower than nationally	Recent rise in rates of issued naloxone more recently following training
Waiting times of more than 3 weeks for treatment higher than the regional and national average	Recording error. Improvement seen recently
<b>Higher dropout rates</b> compared to England for both drug and alcohol clients	Recent data indicates an improvement in drop out rates among opiate users, with the drop out rates for opiate users now similar to England (Q2 2022/23).
Completion rates lower or similar to England  Opiate completion rates similar to nationally and steady	Overall rise in completions in latest year (2021/22 to 2022/23)  Between Q1 and Q2 22/23, rise among non-opiate and alcohol completions, fall only in opiate completions.
Non-opiate completion rates worse than England but steady	
<b>Alcohol completion rates</b> worse than England and falling	

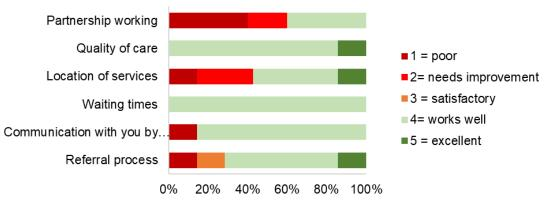
#### Stakeholder & service users engagement







#### Service users views on functionality of the drug and alcohol service (n = 7)



"The SMART recovery group and the support worker who looked after me who met with me once a week were my saviour".

"We should be given a card you carry with you that has a contact number for WAWY and your support worker for when in an emergency."

#### Recommendations





Improve integrated working between substance misuse and mental health services to support Shropshire residents of any age with co-occurring substance misuse and mental health needs.



Improve integrated working between substance misuse and domestic abuse services to support Shropshire residents of any age with co-occurring needs.



Continue to develop effective pathways with housing providers to support access to emergency and move on accommodation



Address levels of unmet need by increasing number of individuals in treatment



Continue to raise awareness of Shropshire's substance misuse service to the public and practitioners, particularly the youth service, health services, and mental health services



Continue to improve and develop support for children who have parents in treatment to ensure services respond to the needs of the whole family.



Continue to deliver the Shropshire Strategy for Substance Misuse through the system level Combatting Drugs Partnership and the Shropshire Place Drug and Alcohol Partnership Groups and review the action plan in light of the JSNA findings.



To review physical health needs of people in treatment and work with partners to develop an action plan to better meet clients' needs



Reduce waiting times for those accessing drug & alcohol treatment (under 3 weeks)



Reduce number of drug & alcohol related deaths for those accessing treatment over the next 3 years



Reduce dropout rates for those accessing drug and alcohol treatment (first 12 weeks)



Increase number of people diagnosed with Hepatitis C accessing treatment



Improve pathways between community treatment services and custody