

# The Shropshire Plan 2022-2025

The Shropshire Plan is the overarching strategic plan for the council, providing a single point where the key components that set our direction of travel for the coming years can be found and accessed. It's made up of four key sections: the strategic plan, the associated delivery plans, the council's performance management framework (PMF), and the financial strategy.

#### **Indicator Status Key:**





= Action Required

**=** Baseline

### **Enter Report** →

**More Information About The Shropshire Plan** 

### Healthy People

#### **Focused Strategic Objective:**

Single system view to tackle inequalities, get in early yourself, supported by us or by our partners.

#### **Bulleted Strategic Objectives:**

- Tackle Inequalities
- Early Intervention
- Partnerships
- Self Responsibility

### Healthy Economy

#### **Focused Strategic Objective:**

Infrastructure, home, safer services, education and jobs so you want to come to Shropshire and/or stay.

#### **Bulleted Strategic Objectives:**

- Skills and Employment
- Safe, strong, and vibrant destination
- Connectivity and Infrastructure
- Housing

### Healthy Environment

### **Focused Strategic Objective:**

Keep the planet green, keep Shropshire green and safe.

### **Bulleted Strategic Objectives:**

- Climate Change Strategy and Actions
- Safe Communities
- Natural Environment

# Healthy Organisation

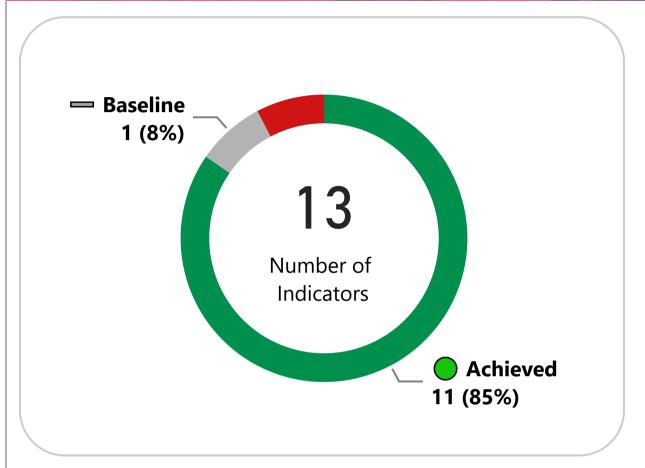
#### **Focused Strategic Objective:**

Align everything behind our vision/priorities.

Tell everyone that Shropshire Council is a great place to be.

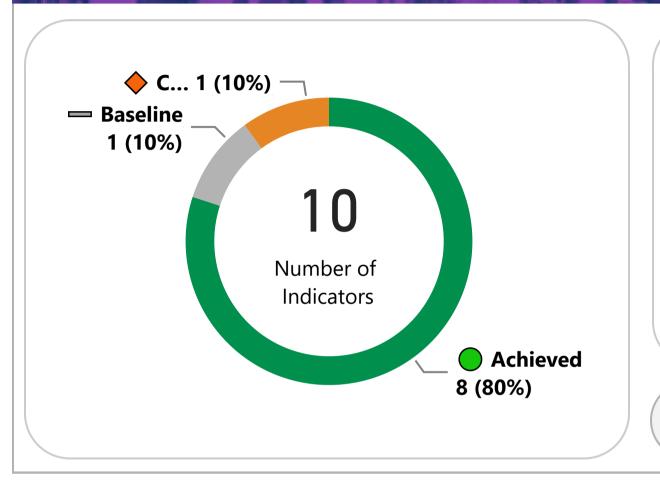
- Best Workforce
- Achieve Our Priorities
- Absorb, Adapt, Anticipate
- Communicate Well
- Align Our Resources
- Strong Councillors

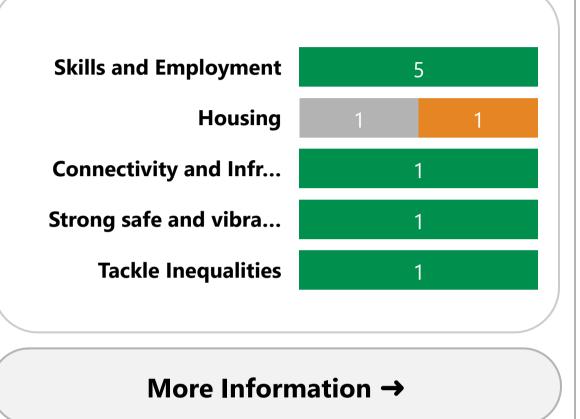
# Healthy People



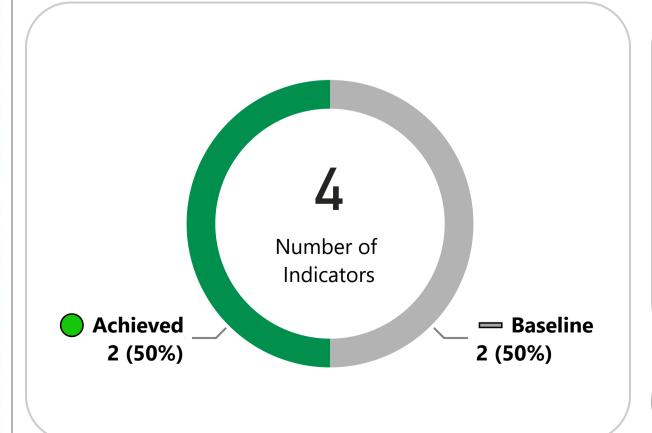


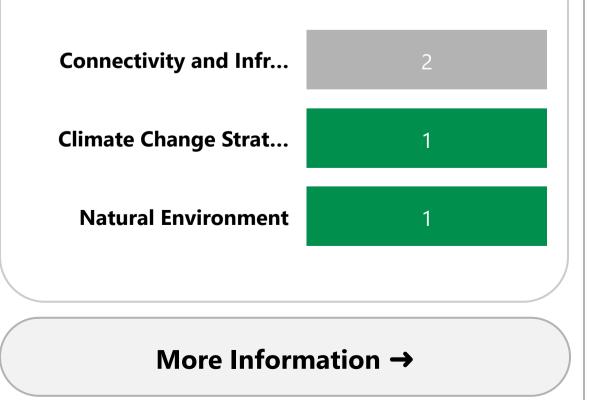
### Healthy Economy



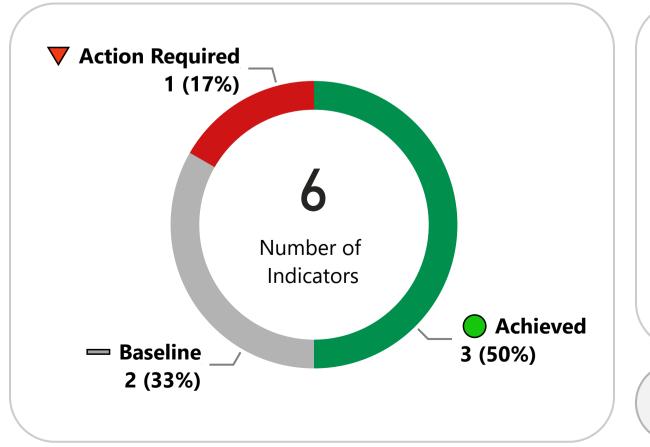



### Healthy Environment





# Healthy Organisation

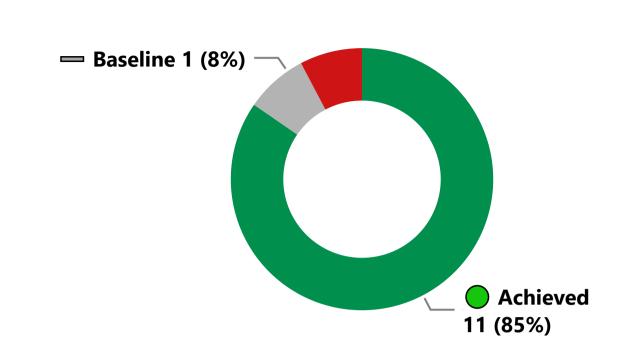








13 Number of Indicators





# Our Priorities: Healthy People

### Focused Strategic Objective:

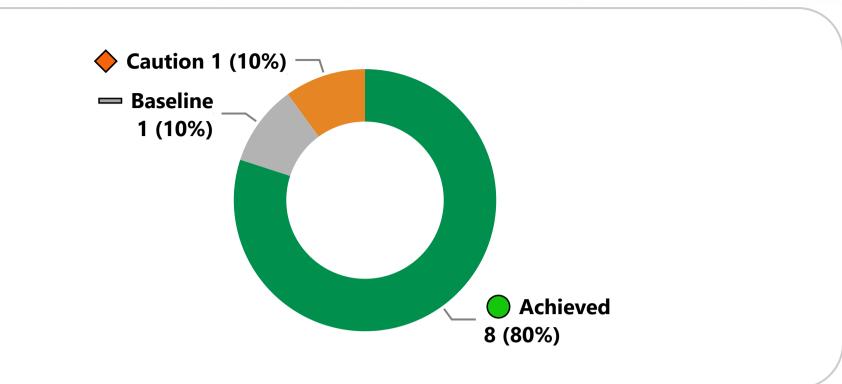
Single system view to tackle inequalities, get in early yourself, supported by us or by our partners.

- Tackle Inequalities
- Early Intervention
- Partnerships
- Self Responsibility

Indicator Name	Latest	Shropshire	Target	On Target?	Indicator Trend
HP19 - Stability of placements of looked after children: length of placement	03/2023	75%	76%		•
HP20 - Targeted Early Interventions - All outcomes achieved	06/2023	80%	70%		1
HP22 - % of care leavers the service remains in touch with	06/2023	98%	96%		
HP23 - % of schools rated good or outstanding	06/2023	87%	88%		
HP24a - % of children accessing free early education at 2yrs	2022	79%	62%		
HP24b - % of children accessing free early education at 3yrs	2022	97%	89%		•
HP25 - % of pupils receiving first choice of schools - primary	2023/24	95.7%	92.2%		•
HP26 - % of pupils receiving first choice of schools - secondary	2023/24	89.7%	82.3%		
HP32 - The proportion of long-term adult social care users in receipt of community-based services	06/2023	68.4%	68.5%		
HP33a - Top quartile performer for the rate of admissions to residential and nursing care (18-64)	06/2023	3.3	2.5		
HP33b - Top quartile performer for the rate of admissions to residential and nursing care (65+)	06/2023	85.9	90		
HP35 - Rate of people with Learning Disabilities that live in their own home or with family	06/2023	85.1%	85%		
HP36 - Rate of people Killed or Seriously Injured (KSI) on our roads (rolling 3-year average)	03/2023	123.7	-		•



10 Number of Indicators





### Our Priorities: **Healthy Economy**

Focused Strategic Objective:

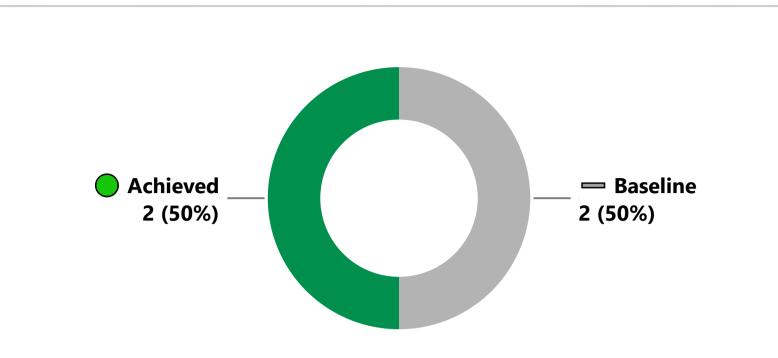
Infrastructure, home, safer services, education and jobs so you want to come to Shropshire and/or stay.

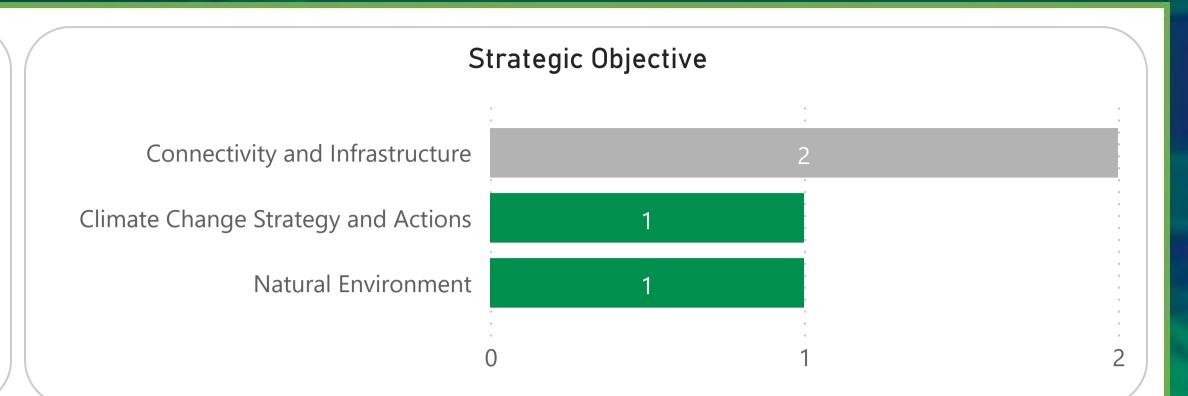
- Skills and Employment
- Safe, strong, and vibrant destination
- Connectivity and Infrastructure
- Housing

Indicator Name	Latest	Shropshire	Target	On Target?	Indicator Trend
HEc11 - Paid employment for people with Learning Disabilities	06/2023	6.5%	5%		•
HEc13 - Young people (16 - 17) Not in Employment Education or Training	06/2023	2.6	2.6		
HEc14 - Out of work claimant rates to remain lower than the Region and England	06/2023	2.3	3.6		
HEc15 - Maintaining 5-year housing land supply	03/2022	5.6	5		
HEc16 - Developing new homes	2022	1485	1530	$\Diamond$	
HEc17 - Delivery of affordable homes	03/2022	239	-		
HEc2 - Reduce the workplace pay gap with the regional average by 50%	04/2022	3.2%	4.7%		•
HEc21 - Reduce the % of workforce with no or low level qualifications	12/2021	15.5%	16%		•
HEc22 - Percentage of food establishments that are 'broadly compliant'	06/2023	97.6%	97%		I
HEc3 - Resident Pay to remain higher than the regional average	04/2022	637.4	613.7		•



4
Number of Indicators





### Our Priorities:

### Healthy Environment

Focused Strategic Objective:

Keep the planet green, keep Shropshire green and safe.

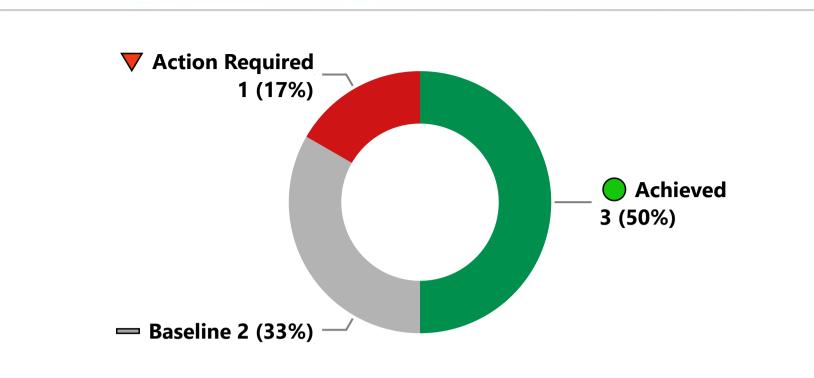
- Climate ChangeStrategy and Actions
- Safe Communities
- Natural Environment

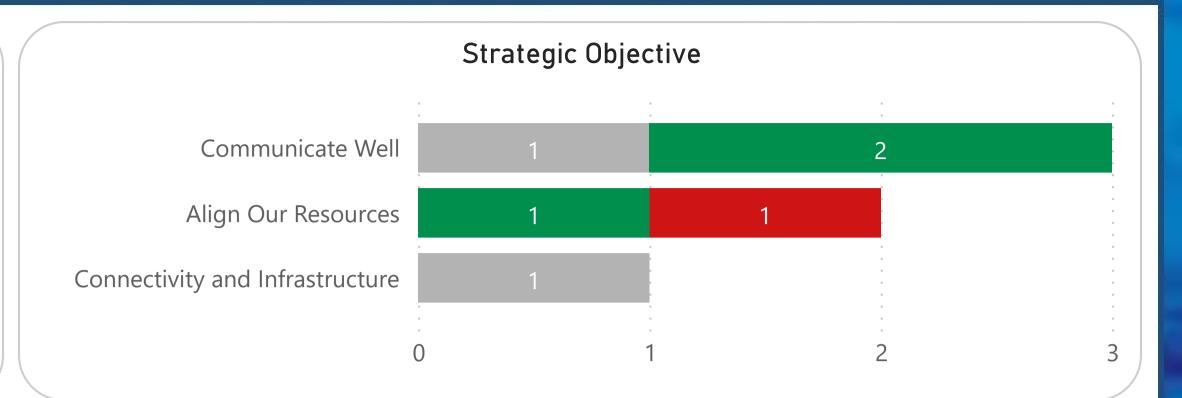
Indicator Name	Latest	Shropshire	Target	On Target?	Indicator Trend
HEn3 - % of principal roads requiring maintenance	12/2023	9%	-		
HEn4 - % of non-principal roads requiring maintenance	12/2023	13%	-	_	
HEn6 - % of household waste sent for re-use, recycling and composting	03/2023	52.1%	52.5%		
HEn9a - Increasing the generation of renewable energy by Shropshire Council (Solar)	06/2023	382,980	309,837		

 $\Rightarrow$ 



6 Number of Indicators





### Our Priorities:

# Healthy Organisation

### **Focused Strategic Objective:**

Align everything behind our vision/priorities.

Tell everyone that Shropshire Council is a great place to be.

- Best Workforce
- Achieve Our Priorities
- Absorb, Adapt, Anticipate
- Communicate Well
- Align Our Resources
- Strong Councillors

Indicator Name	Latest	Shropshire	Target	On Target?	Indicator Trend
HO1 - Number of compliments	06/2023	124	119		•
HO2 - Number of complaint investigations	06/2023	221	267		•
HO3 - % of complaints upheld by the ombudsman	03/2023	80%	-		
HO5 - Resident satisfaction with Highways and Transport services	2022	45%	-	_	•
HO6 - Budget outturn vs budget	06/2023	£293,504,00 0	£255,914,00 0		•
HO7 - % of Council tax collected	06/2023	29.2%	29.3%		